

RUHR-UNIVERSITÄT BOCHUM

WATER QUALITY IMPACTS – PERSPECTIVES ON FOOD

Martina Flörke, Engineering Hydrology & Water Resources Management Faculty of Civil and Environmental Engineering

PROCLIAS Webinar series, 14 September 2022



Water quality





- More than 80% of the wastewater worldwide is disposed untreated into the environment
- Nutrient pollution remains one of the most common forms of water pollution. Most of it comes from agriculture

Agriculture as a source of water pollution

- Agriculture has expanded and intensified over decades to meet growing demand
- Higher yields and production are often linked to excessive use (or misuse) of fertilizers, pesticides or other chemicals
- Excess nutrients and chemicals can leach into surface water and groundwater

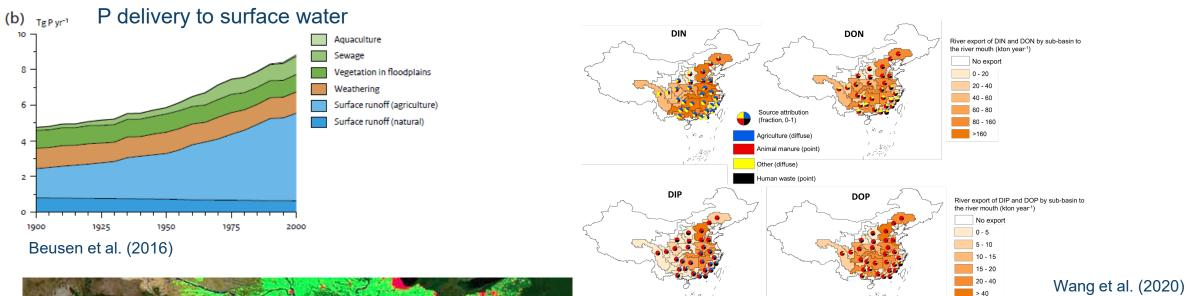
WWAP (2017)

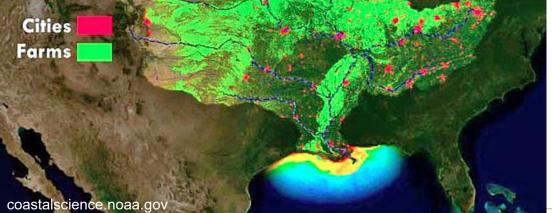




ntercomparison Pro

Agriculture as a source of water pollution





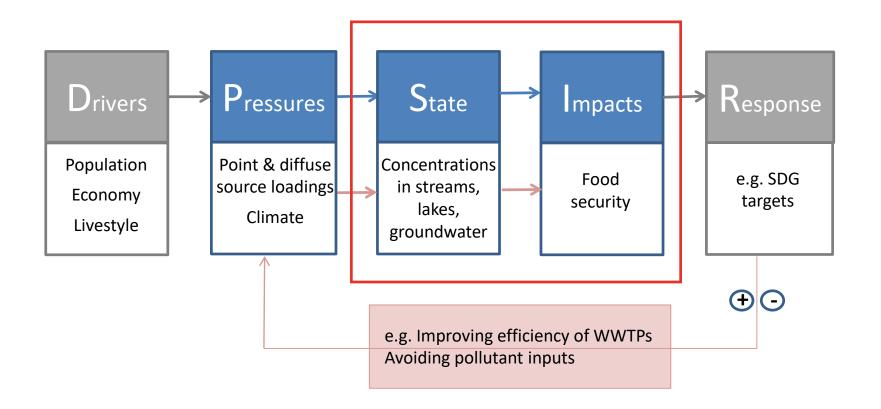
Gulf of Mexico Hypoxic Zone, or Dead Zone (23,000 km²)

area of no/low oxygen that can kill fish and marine life near the bottom of the sea





Freshwater degradation affects food security



4





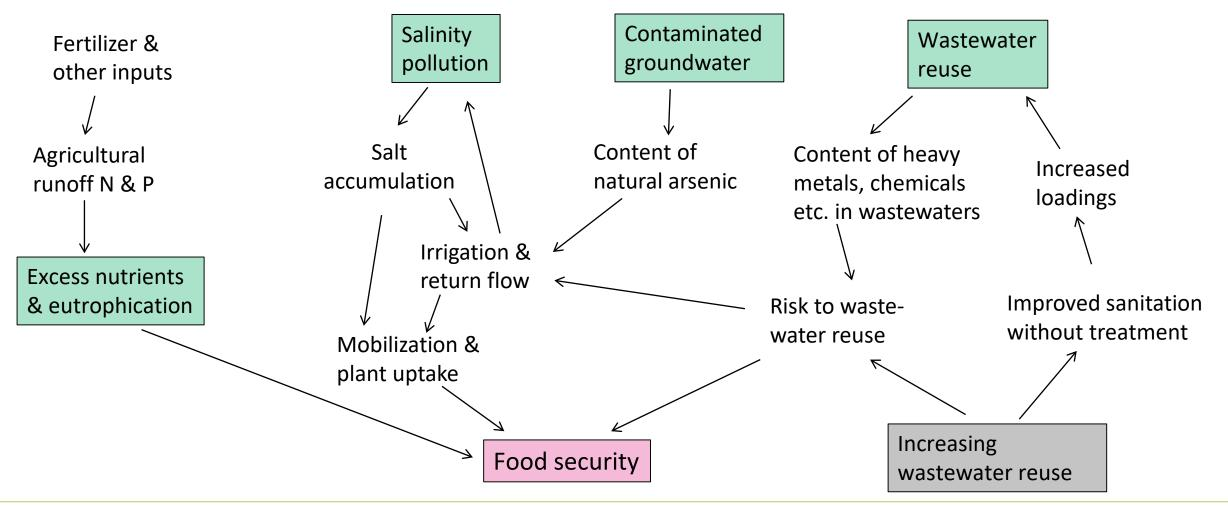
Water quality affecting food security



RUB

RUHR

UNIVERSITÄT BOCHUM



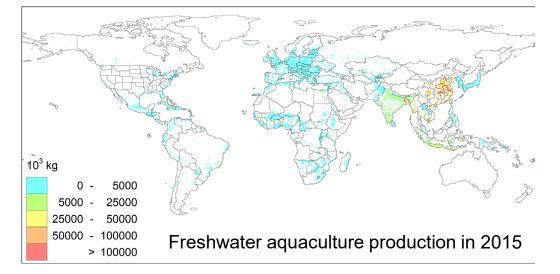


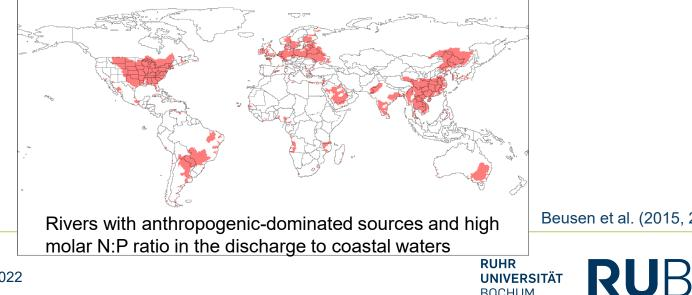
Example 1: Excess nutrients & eutrophication



Threats to inland fishery

- > Aquaculture systems in cages, as well as shellfish production are sensitive to water pollution and algal blooms
- Freshwater aquaculture production may be at risk in southern and eastern Asia
- > When N:P exceeds 25:1, the frequency and areas of HABs may increase rapidly







Beusen et al. (2015, 2016)

BOCHUM



Example 2: Soil salinity

The great salty mess: pollution threatens US fresh water resources

Wastewater from cities and agricultural runoff are contributing to an expensive salinity problem, and companies - especially when faced with new water purification bills - are taking notice www.theguardian.com





RUB

- 831 million ha of land area affected by soil salinity
- 34 million ha salinized by irrigation (11% of irrigated area)
- In 2009, about **1.1 billion people** lived in regions that had saline groundwater at shallow depth.
- Cost of salt-induced land degradation in irrigated areas estimated to be US\$ 27.3 billion

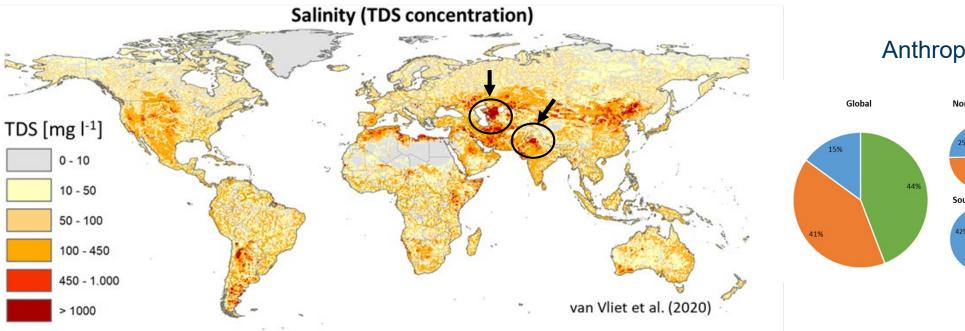
Sources: IGRAC (2009), Mateo-Sagasta & Burke (2010), Quadir et al. (2014), Butcher et al. (2016), FAO (2017)



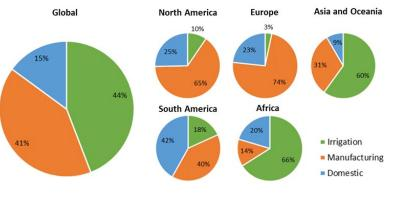
7 RUHR UNIVERSITÄT BOCHUM

What is the level of salinity pollution?





Anthropogenic loads



- TDS as a metric for salinity pollution
- Hotspots of high TDS in-stream concentrations in north-eastern China, India, the middle East, Africa, parts of South America, Mexico, USA, Mediterranean region
- Hotspots relate to irrigated land in arid regions

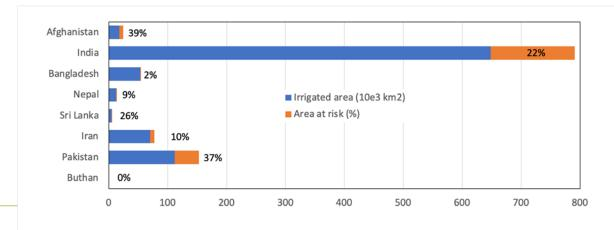


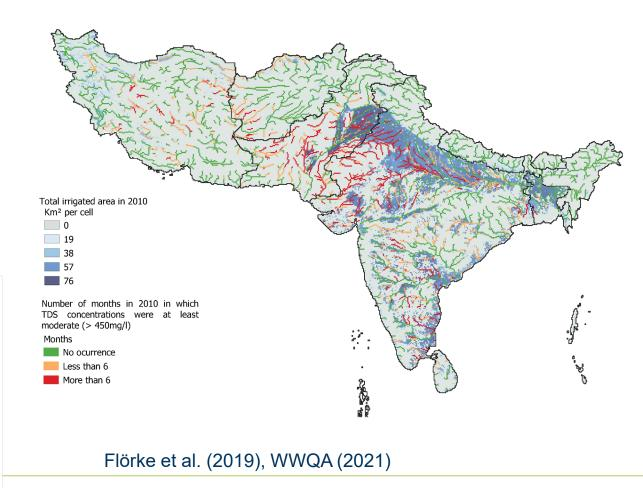
Threat of salinity pollution



RUB

- Using saline water for irrigating crops can result in severe yield losses and decreased quality.
- Severe salinity concentrations (>450 mg/l, FAO guidelines) in surface waters likely impair the use of river water for irrigation.
- In South Asia, more than 200,000 km² (22% of the irrigated area) of agricultural land may be irrigated with saline water exceeding 450 mg/l.





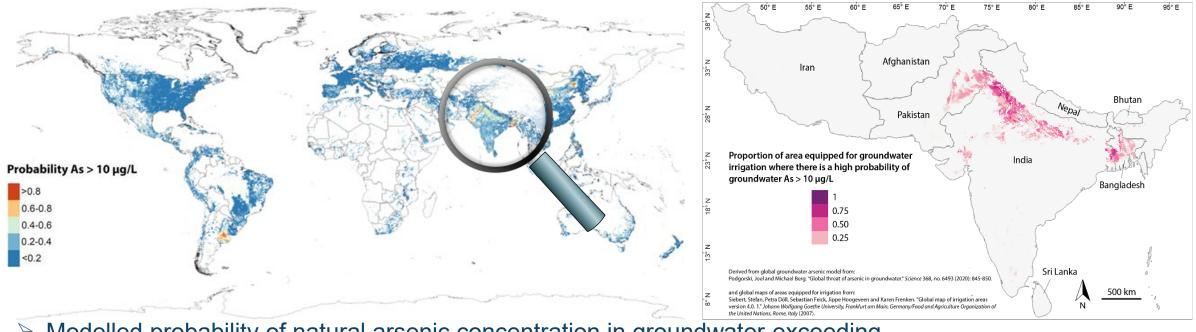
RUHR

UNIVERSITÄT BOCHUM



Example 3: Contaminted groundwater





Modelled probability of natural arsenic concentration in groundwater exceeding 10 µg/l in areas equipped for irrigation

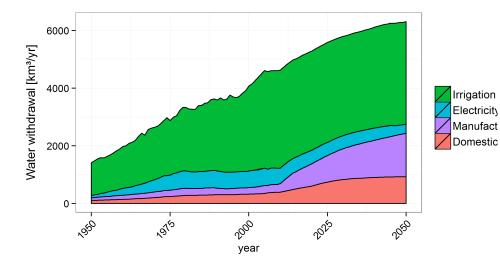
- Heightened arsenic concentrations in water and soil lead to hazardous concentrations of arsenic in crops
- High arsenic levels in water negatively affect crop yield (e.g. rice, vegetables...)

Okorogbona et al. (2018), Podgorski & Berg (2020), WWQA (2021)



Example 4: Wastewater reuse

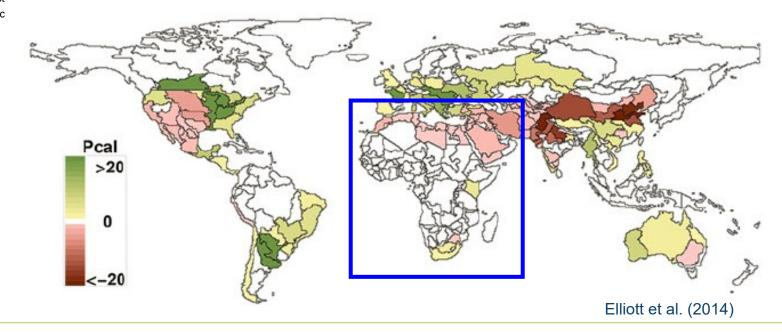




Flörke et al. (2013), Wada et al. (2016)

Wastewater in the context of water and food security

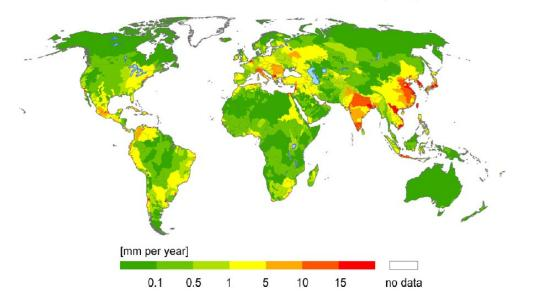
- > A lack of available water for agricultural production is expected to grow
- Irrigation and freshwater limitations: Production loss: 600–2,900 Pcal (globally)






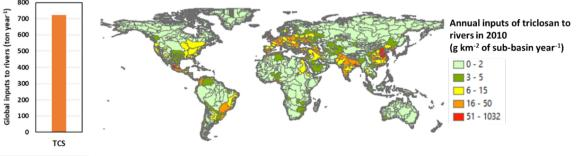
Risk to wastewater reuse

Untreated domestic and industrial wastewater (2005)



Source: Flörke et al. (2013), Jaramillo & Restrepo (2017), Siegfried et al. (2017), van Wijnen et al. (2017), Strokal et al. (2019)





Microplastics (MP from laundry, household dust, personal care products and care tyres)

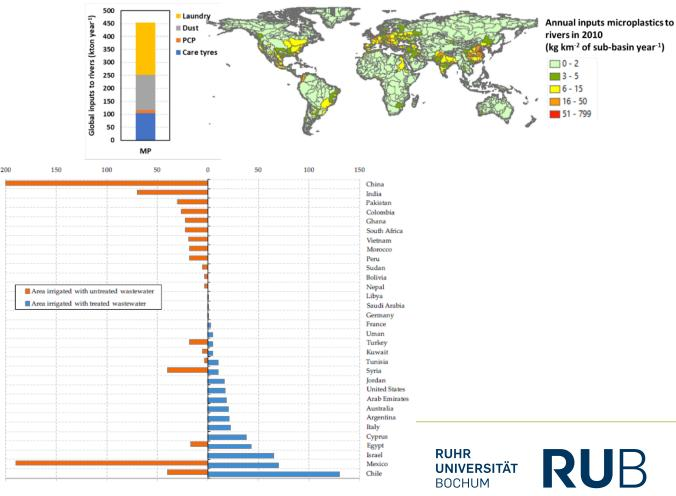
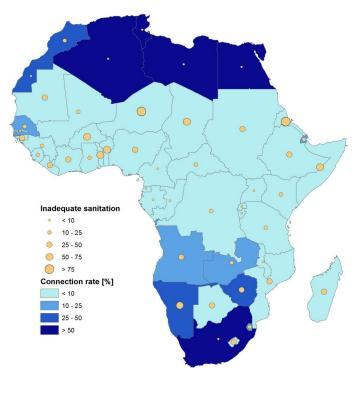


Figure 1. Reuse area in agriculture by country (thousand ha); Source: Jiménez and Asano [15].

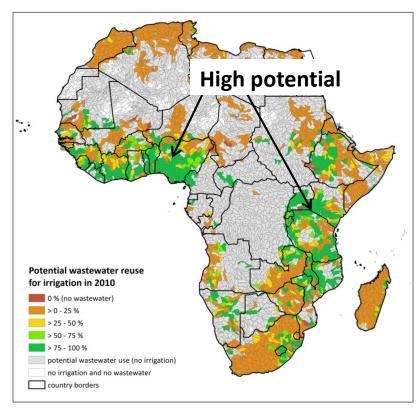


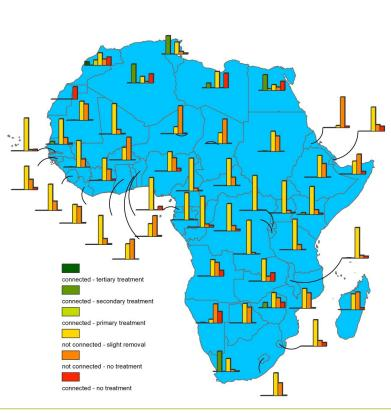
ISIMIP

Challenges to use wastewater to compensate for irrigation water deficits



Potential for wastewater reuse









Take home messages



- Food security and food safety are already affected by reduced water quality in many regions of the world and trends of further deterioration are widespread.
- High levels of salinity, arsenic, chemicals, emerging pollutants and microplastics in irrigation water pose a risk to food security and food safety.
- First estimates of water quality impacts on food security show hotspots in north eastern China, India, the Middle East, parts of South America, Africa, Mexico, United States and the Mediterranean.
- Estimates of water quality impacts on food security reveal that over 200,000 km² of agricultural land in South Asia may be irrigated with saline water exceeding the FAO guideline of 450 mg/l and over 154,000 km² with groundwater that exceeds the WHO guideline value of 10 µg/l, respectively.
- Freshwater aquaculture production is strongly concentrated in southern and eastern Asia and seriously affected by phosphorus loading, which, in freshwaters is the major driver of eutrophication.
- Wastewater production increases, but reduction of pollution discharge by improved wastewater treatment is important to support safe use of wastewater reuse.
- Assessment of water quality impacts is difficult in quantitative terms as in-situ data and modelling data are lacking.





Thank you for your attention!

Prof. Dr.-Ing. Martina Flörke Contact: martina.floerke@hydrology.ruhr-uni-bochum.de





RUHR UNIVERSITÄT BOCHUM



RIJH

RUHR

BOCHUM

UNIVERSITÄT

References

Beusen et al. (2015), doi:4010.5194/gmd-4048-4045-2015 (http://www.geosci-model-dev.net/4048/4045/2015/) Beusen et al. (2016), doi: 10.5194/bg-13-2441-2016 Butcher et al. (2016), https://doi.org/10.2134/agronj2016.06.0368 Elliott et al. (2014), doi:10.1073/pnas.1222474110 FAO (2017), https://www.fao.org/3/cb9929en/cb9929en.pdf Flörke et al. (2013), doi: 10.1016/j.gloenvcha.2012.10.018 Flörke et al. (2019), https://doi.org/10.1016/j.cosust.2018.10.005 IGRAC (2009), https://www.unigrac.org/sites/default/files/resources/files/Global%20Overview%20of%20Saline%20Groundwater%20Occurences%20and%20Genesis.pdf Jaramillo & Restrepo (2017), doi:10.3390/su9101734 Mateo-Sagasta & Burke (2010), https://www.fao.org/3/bl092e/bl092e.pdf Okorogbona et al. (2018), https://doi.org/10.1007/978-3-319-75190-0 Podgorski & Berg (2020), doi: 10.1126/science.aba1510 Quadir et al. (2014), https://doi.org/10.1111/1477-8947.12054 Siegfried et al. (2017), https://www.sciencedirect.com/science/article/pii/S0043135417308400 Strokal et al. (2019), https://www.sciencedirect.com/science/article/pii/S187734351830023X UNEP (2016), https://www.unep.org/resources/publication/snapshot-report-worlds-water-quality van Vliet et al. (2020), https://doi.org/10.1088/1748-9326/abbfc3 van Wijnen et al. (2017), https://doi.org/10.1016/j.scitotenv.2017.10.100 Wada et al. (2016), doi:10.5194/gmd-9-175-2016 Wang et al. (2020), https://doi.org/10.1029/2019EF001280 WWAP (2017), https://www.unep.org/resources/publication/2017-un-world-water-development-report-wastewater-untapped-resource WWQA (2021), https://www.unep.org/explore-topics/water/what-we-do/world-water-quality-alliance-wwqa-partnership-effort/baseline-world